Budget & Finance Committee

COMMITTEE MEETING

February 11, 2025



FY25 Mid-Year Review



Mid-Year Operating Adjustments

FY24-25 Operating Adjustments										
Account	Account Description		\$	+/-	Justification					
Revenue:										
Water	Non-operating - miscellaneous revenue	01-99-49109	\$ 297,735	Increase	Settlement w/consultant regarding corrosion control design					
Total revenue increase/(decrease)			\$ 297,735							
Expenses:										
Water	Non-operating - Detachment payment		\$ (250,139)	Decrease	No interest on initial exit fee payment for FY24/25					
Meters	Supplies & Services	01-35-72000	\$ (22,289)	Decrease	Reduction in cost due to accelerated 23/24 meter installations					
Customer Service	Professional Services	03-52-70000	\$ (5,000)	Decrease	Reduction in cost through utilization of in-house expertise					
Operations	Tank maintenance	01-32-72010	\$ 522,256	Increase	Extended service agreement through remainder of FY24/25					
Risk	Property liability insurance	03-43-65000	\$ 52,907	Increase	Larger than projected increase for property insurance					
Total expense increase/(decrease)			\$ 297,735							
Total operating adjustments			\$ -	\$ -						

Key Changes:

Operating Revenue Increase: \$297,735

Operating Expenses Reduction: \$(297,735)

Total Net Revenue Impact: - \$0



Mid-Year CIP Adjustments

FY24-25 CIP Mid-year Adjustments								
Project	Project Name	Amount	+/-	Justification				
600003	San Luis Rey Imported Return Flow Recovery	\$ 40,000	Increase	Complete feasibility study for future grant eligibility				
600009	Isolation Valve Installation Program	\$ 50,000	Increase	Additional funds to continue systematic valve replacements				
600089	SDCWA Connections, 3, 6, 7, 11 & 12	\$ (200,000)	Decrease	Interim decommissioing not necessary as originally anticipated				
600096	Gopher Canyon Pipeline Extension	\$ (325,000)	Decrease	Project Complete, Paving Expenses well below budget				
Proposed project	Morro Tank Rehabilitation	\$ 100,000	Increase	Assess/identify remediation alternative for tank settlement				
Total CIP adjustments	Communication	\$ (335,000)	Decrease					

Key Changes:

Project budget appropriation: \$190,000

Project budget reduction: \$(525,000)

Total net impact: (-\$335,000)

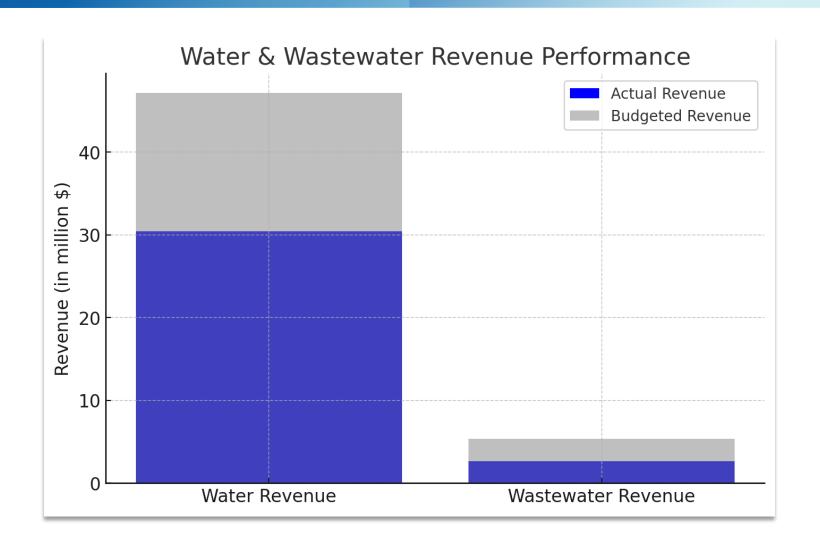


Mid-Year CIP Adjustments

		Approved FY24/25 CIP	Mid-year	Mid-Year Adjusted
Project #	Project Name	F124/25 CIP	Requests	Balances
	Water Capital Projects			
300008	District Headquarters Rehabilitation	\$500,000.00		\$500,000.00
600003	San Luis Rey Imported Return Flow Recovery	\$0.00	\$40,000.00	\$40,000.00
600007	Pressure Reducing Stations	\$150,000.00		\$150,000.00
600009	Isolation Valve Installation Program	\$100,000.00	\$50,000.00	\$150,000.00
600013	Hutton/Rancho Amigos (Turner)/Dentro Pump Stations	\$3,400,000.00		\$4,500,000.00
600026	Camino Del Rey Waterline Relocation	\$100,000.00		\$100,000.00
600058	Manual Transfer Switches-Rainbow Hills, Morro Hills, Vallecitos Pump Stations	\$200,000.00		\$200,000.00
600088	SDCWA Connections 1, 8, 9 & 10 Acquisition	\$500,000.00		\$750,000.00
600089	SDCWA Connections 3, 6, 7, 11, & 12 Interim Decommissioning	\$200,000.00	\$ (200,000.00)	\$0.00
600090	Master Plans - Water & Wastewater	\$100,000.00		\$100,000.00
600091	FPUD Maravilla to RMWD Maravilla (Morro Tank) (750 LF)	\$210,000.00		\$210,000.00
600092	FPUD Olive Hill-RMWD Olive Hill (Morro Reservoir) (840 LF)	\$235,000.00		\$235,000.00
600093	La Canada Pipe Replace/Pressure Reduction Hillrise Rd-Via Monserate (4,000LF)	\$100,000.00		\$100,000.00
600094	Gopher Skid Pump Station	\$710,000.00		\$710,000.00
600096	Gopher Canyon Pipeline Extension (FY25)	\$0.00	\$ (325,000.00)	\$275,000.00
-	Vehicle/Equipment Acquisition	\$150,000.00		\$150,000.00
-	Morro Tank Rehabilitation	\$0.00	\$100,000.00	\$100,000.00
SUBTOTAL		\$6,655,000.00	\$ (335,000.00)	\$8,270,000.00
	Wastewater Capital Projects			
530023	Rancho Monserate, Rancho Viejo LS & HQ B-Plant Emergency Generators	\$525,000.00		\$525,000.00
SUBTOTAL		\$525,000.00		\$525,000.00

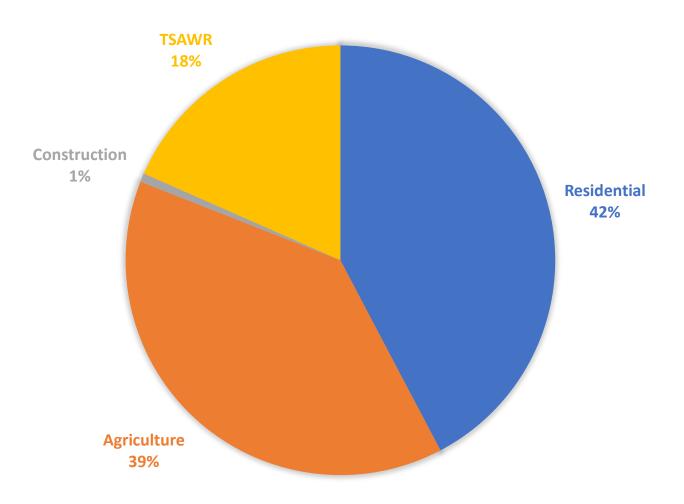
Revenues ending January 2025


- Water revenues
 \$30.46M (64.6%) of
 \$47.17M budgeted
- Wastewater \$2.64M
 (49%) of \$5.33M



Water Sales Detail

- Residential 8,059,409
- Agriculture 7,368,969
- Construction 125,066
- TSAWR 3,504,471





Questions?